UNITED STATES SECURITIES AND EXCHANGE COMMISSION WASHINGTON, D.C. 20549

FORM 8-K	
CURRENT REPORT	

Pursuant to Section 13 or 15(d) of the Securities Exchange Act of 1934

October 18, 2005 (October 18, 2005)

Date of Report (Date of earliest event reported)

Mitcham Industries, Inc.

(Exact name of registrant as specified in its charter)

Texas (State or other jurisdiction of incorporation)

000-25142 (Commission File Number)

76-0210849 (IRS Employer Identification No.)

8141 SH 75 South, P.O. Box 1175, Huntsville, Texas 77342 (Address of principal executive offices) (Zip Code)

936-291-2277

(Registrant's telephone number, including area code)

(Former name or former address, if changed since last report.)

Check the appropriate box below if the Form 8-K filing is intended to simultaneously satisfy the filing obligation of the registrant under any of the following provisions:

- Written communications pursuant to Rule 425 under the Securities Act (17 CFR 230.425)
- Soliciting material pursuant to Rule 14a-12 under the Exchange Act (17 CFR 240.14a-12)
- Pre-commencement communications pursuant to Rule 14d-2(b) under the Exchange Act (17 CFR 240.14d-2(b))
- Pre-commencement communications pursuant to Rule 13e-4(c) under the Exchange Act (17 CFR 240.13e-4(c))

Item 7.01 Regulation FD Disclosure.

On Tuesday, October 18, 2005, Mitcham Industries, Inc.'s President and Chief Executive Officer, Billy F. Mitcham, Jr., will participate in the Instream Partners' Fourth Annual "Value Below The Radar" Conference in San Francisco, California.

A copy of the Mitcham Industries, Inc. slides to be presented at this conference is being furnished as Exhibit 99.1 to this Current Report on Form 8-K.

Item 9.01 Financial Statements and Exhibits.

(c) Exhibits

99.1 Mitcham Industries, Inc. slides to be presented at the Instream Partners' Fourth Annual "Value Below The Radar" Conference on October 18, 2005.

SIGNATURE

Pursuant to the requirements of the Securities Exchange Act of 1934, the registrant has duly caused this report to be signed on its behalf by the undersigned hereunto duly authorized.

Date: October 18, 2005

MITCHAM INDUSTRIES, INC.

By: /s/ Michael A. Pugh

Michael A. Pugh Executive Vice President - Finance and Chief Financial Officer

EXHIBIT INDEX

<u>Description</u>
Mitcham Industries, Inc. slides to be presented at the Instream Partners' Fourth Annual "Value Below The Radar" Conference on October 18, 2005. Exhibit No. 99.1

EXHIBIT 99.1



Forward-Looking Statement

This presentation contains forward-looking information and statements within the meaning of the Private Securities Litigation Act of 1995, including Mitcham Industries, Inc.'s prospects and development of its operations and its business strategies, all of which are subject to certain risks, uncertainties and assumptions including, among other things, changes in market conditions in the oil and gas exploration and production industry, prices and reserves of crude oil and natural gas, our ability to maintain and attract customers, weather conditions, political developments, technical obsolescence of our equipment, the Company's ability to finalize contractual arrangements, and other risks and uncertainties disclosed in the Company's reports filed with the Securities and Exchange Commission. Should one or more of these risks or uncertainties materialize, or should the assumptions prove incorrect, actual results could vary materially from those anticipated.



Mitcham – Quick Facts

Headquarters: Huntsville,				
NASDAQ:	Visig	MIND		
Share Price:	\$	10.75 (1)		
52 Week Range:	\$	5.40 - 11.50 (1)		
Fully Diluted Shares Outstanding	II.	9,694,000 (2)		
Average Daily Volume:		65,000 (1)		
Market Cap:	\$	105,000,000		
Long-term Debt:		//-0- (3)		
Insider ownership:		14.3%		
Fiscal Year End:	, 57 m	January 31st		

October 12, 2005
 July 31, 2005
 Not Including Seamap



Company Overview

- Founded 1987
- Input/Output Agreement 1993
- IPO: 1995
- Sercel Agreement 1996
- Opened Mitcham Canada: 1996
- Acquired Seismic Asia Pacific (SAP): January 2003
- Added Marine Seismic Products: 2003
- Acquired Seamap: July 1, 2005

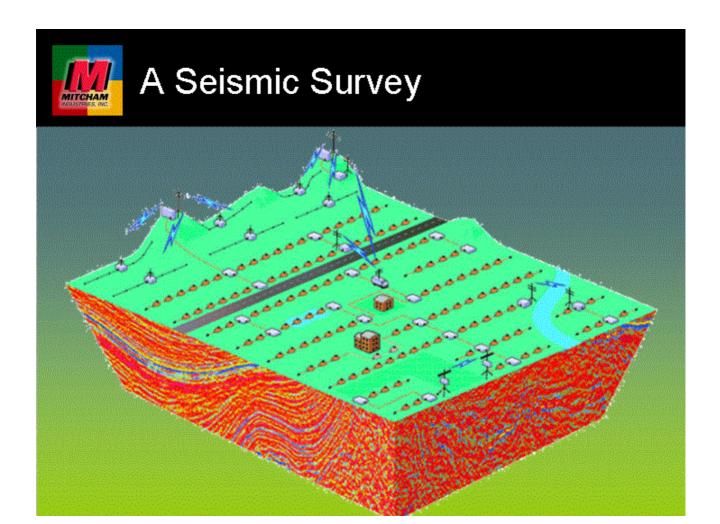






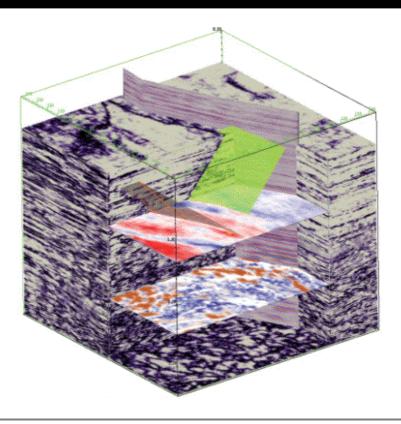
Oil and Gas Exploration

- Onshore, Transition Zone and Offshore
- Domestic and International
- 2-D, 3-D, and 4-D Seismic Surveys
- Multi-Component Surveys






3-D Cube






Earth Model





Virtual Formation





Our Customers Are:



Schlumberger

International Seismic Contractors



Regional Seismic Contractors





State-owned Oil and Gas Companies



Governmental & Educational Institutions











Seismic Market Outlook

- Seismic Contractors Are Reporting a Significant Increase in Backlog and Adding Crew Capacity
- Increasing Complexity of Seismic Surveys
- Spending by E&P Companies on Seismic Surveys is up 15%
 Year Over Year
- New Worldwide Expansion Opportunities into Formerly Restricted Areas (CIS, Libya, Iraq)



Mitcham Advantage

- The Largest Inventory of Seismic Acquisition Equipment in the World Available for Lease
- Expand Capability of Existing Crews
- Mobilize New Crews with Minimum Capital Outlay
- Worldwide Locations Providing Service and Support
- Immediate Equipment Availability Reducing Shipping Time and Costs



- Increased Utilization
- Expand Margins
- New Markets
- Expand Equipment Pool
 - Land
 - Marine
 - New Technology



Growth Through Acquisitions:

SEISMIC ASIA PACIFIC

- Largest Independent Leasing Company in Pacific Rim
- Provides Diverse Range of Products to:
 - Seismic Industry
 - Oceanographic Industry
 - Defense Industry
- Provides Engineering and Support

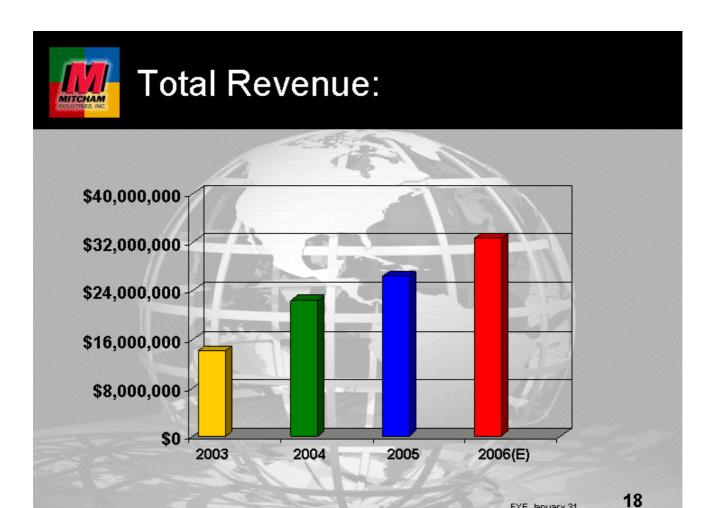


Growth Through Acquisitions:

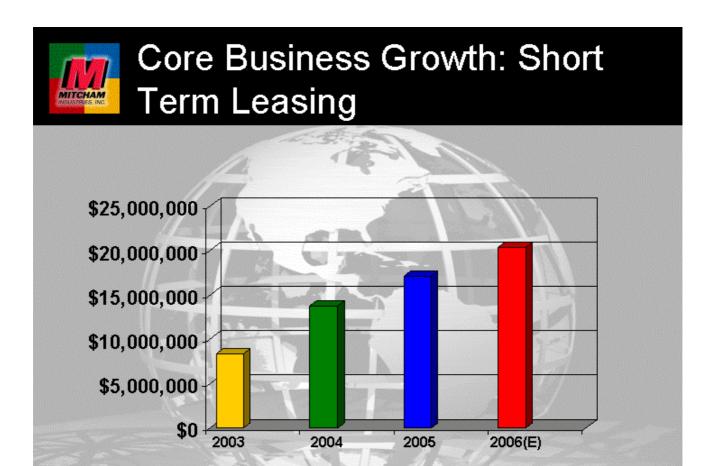
SEAMAP

- World's Largest Independent Designer and Manufacturer of Products for:
 - Seismic Industry
 - Oceanographic Industry
 - Offshore Industry
- Provides After-Market Service and Support





FYE January 31



19

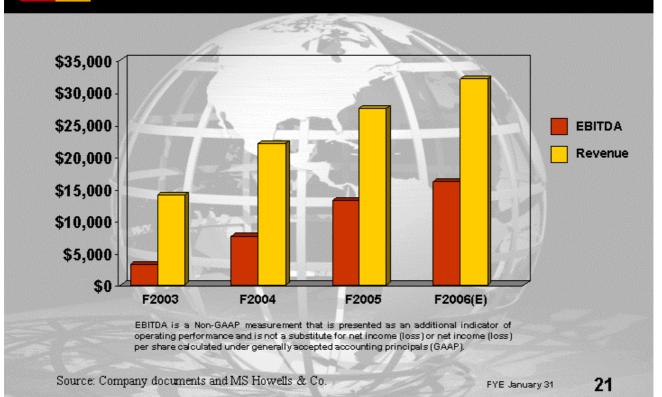
FYE January 31



Revenue: Q-2/6-Months





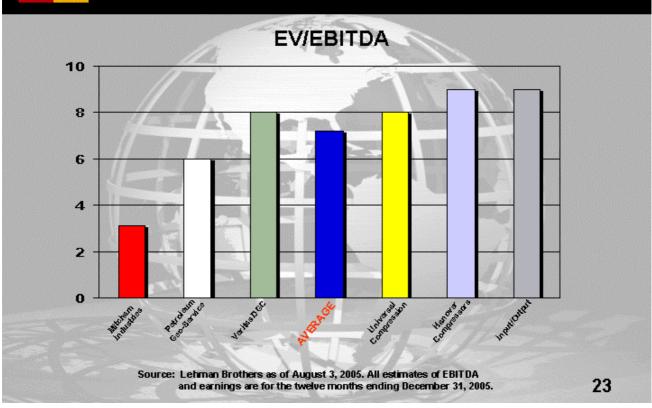




all numbers in 000's

1/2-1-1	01-31-03	1-31-04	1-31-05	1-31-06(E
Net Income/(Loss)	(10,099)	(6,289)	2,129	7,250
nterest	281	176	71	(300)
Taxes	(1,647)	7 -	277	750
Depreciation	14,681	13,677	10,596	8,300
EBITDA	3,216	7,564	13,073	16,000







Strong Balance Sheet


Cash \$ 14,500,000

Working Capital \$ 17,600,000

Long-Term Debt \$ -0 - (1)

Revolving Credit Facility \$ 12,500,000

(1) Not Including Seamap



- Compelling Valuation, Trading at Significant Discount to Peers
- Major Barrier to Entry for Any New Competitors
- Growing Number of Crews Worldwide
- Expanding Channel Count Per Crew
- Rock Solid Balance Sheet
- Rock Solid Reputation
- Well Positioned to Capitalize on Worldwide Seismic Growth

